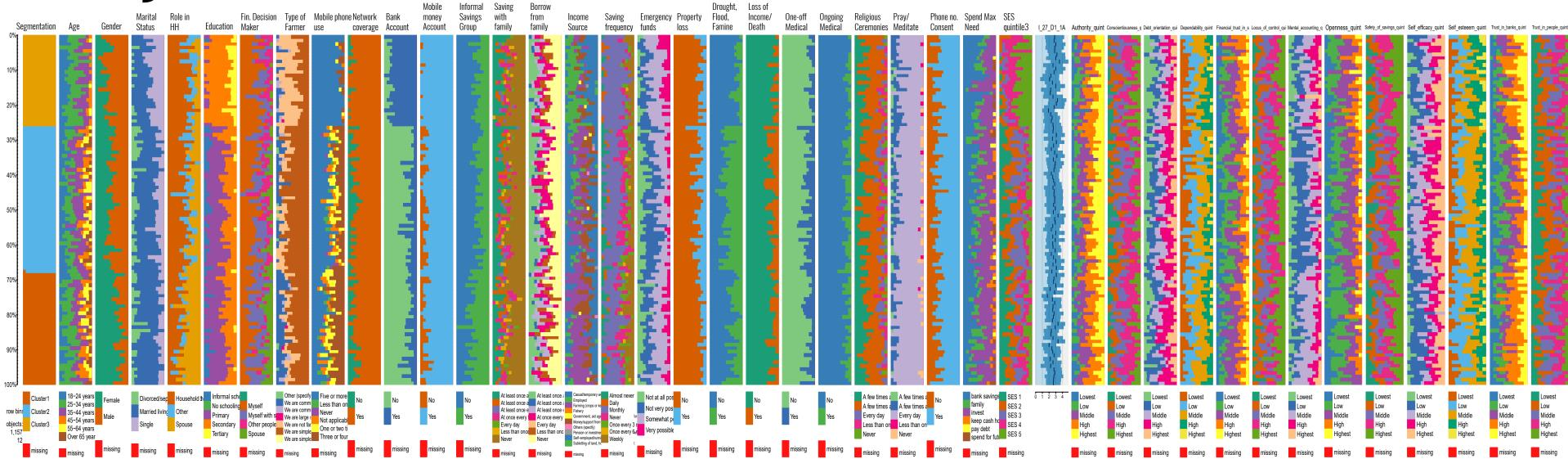
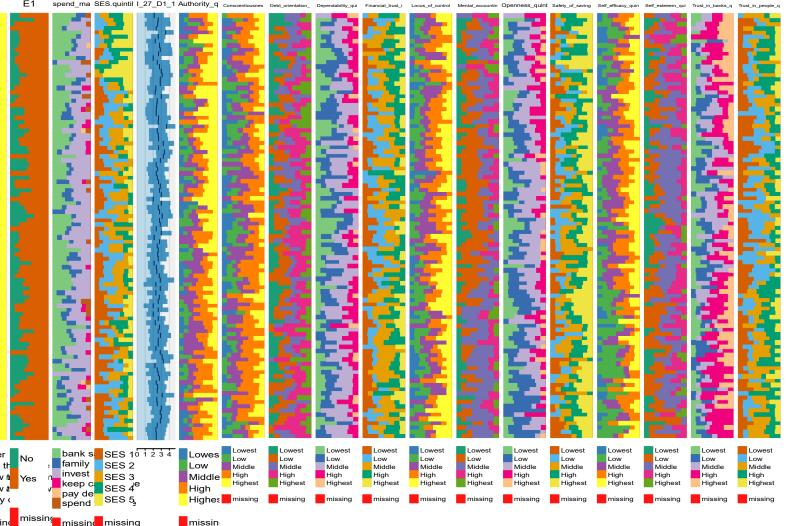
# Kenya



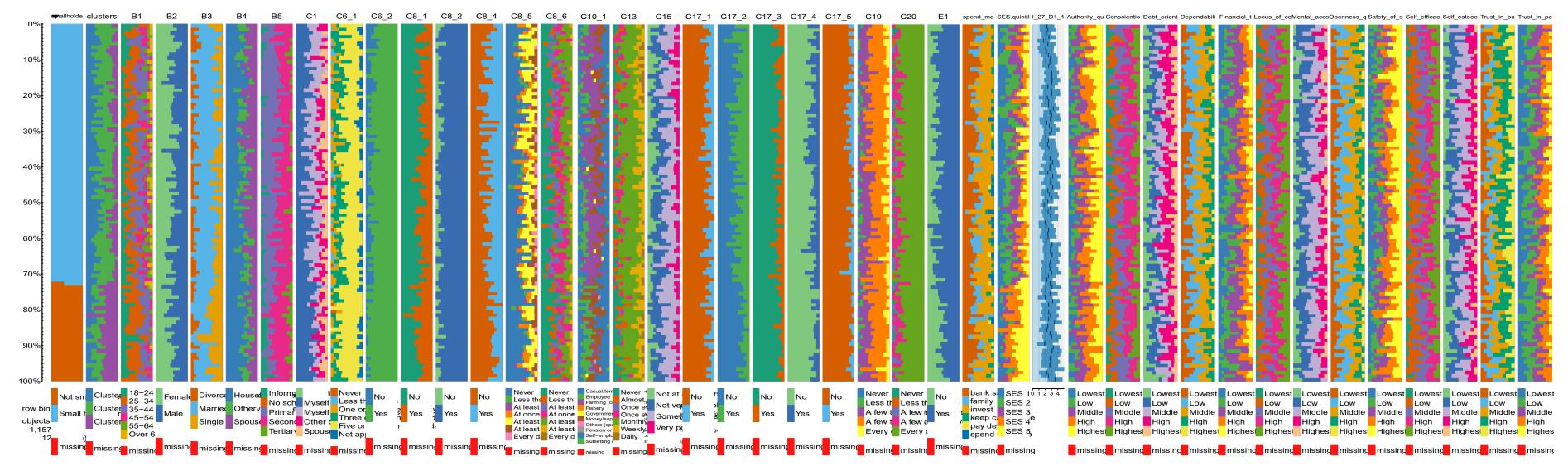
### Kenya: smallholders by overall segment

	dusters	B1	B2	B3	B4	B5	C1	C6_1	C6_2	C8_1	C8_2	C8_4	C8_5	C8_6	C10_1	C13	C15	C17_1	C17_2	C17_3	C17_4	C17_5	C19	C20
<sup>0%</sup> 10%			Ē	÷			R		F			Ę	hha		2	3		3			3		Ē	F
20%		3	Z.			ξ		È:	Ē	k		1	1	2	÷.	1	Ę		F	1		11	É	
30% 40%			Ę.	3	Ś	1		£ 1	Ŀ		F	Ę	2	Z	至		É	È	Ę.	-		1	Ľ	
50%		3	Ŧ		1	2			Ē			Ž		T	3		\$	ł	Ē		4			È
60%-		4	Ę		2	7	2	2	Ē			ŝ.		÷.	3	H		ŝ	F	1			È	Ē
70%-			3		÷.	2	3	ş			l,	Ę	1	÷.	1		È		F		3		5	
80%		3	1	F.	Ξ.	2		2	F		E .	Ę				1			F		1			
90%-		\$	1		3	Ę		2	Ē	3	Ē		-2	Ş		72	H		F				È	Ē
100% <sup>J</sup> row bii objects	Cluster Cluster	35-44 45-54		Divorce Married Single	Othery	No sch	Nyseit	i Never Less th One or Three		No Yes	No Yes	No Yes	Less that At least	Less the At least	Fishery I Governme Money/sur	Almost i Once ev	Some∜	Yes	b No s Yes	No Yes	No Yes	No Yes	Less th A few t	Never Less th A few to A few to
objects 840 8	(I missing	Over 6		missin				Three Five or Not ap	missin	r missir	اء missin	missir	At least At least Every d	Every d	Self-emple	Daily		_	nç missir	ne missin	iç missir	ng missin	Every	C Every (



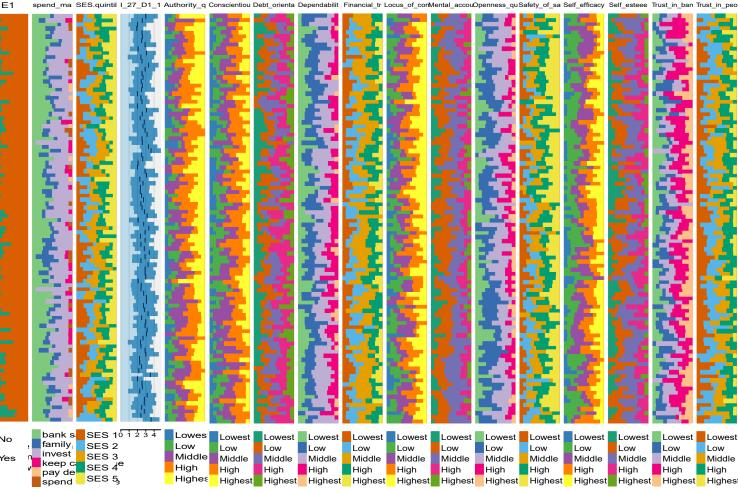
**Dalberg** Research

# Kenya: smallholders versus the rest of population



#### Kenya: gender

	00/	<b>▼</b> B2	clusters	B1	В3	B4	B5	C1	C6_1	C6_2	C8_1	C8_2	C8_4	C8_5	C8_6	C10_1	C13	C15	C17_1	C17_2	C17_3	C17_4	C17_5	C19	C20	E1
30% 40% 50% 60% 60% 60% 60% 60% 60% 60% 6			E	ž			£.	1	Ē		Ę.		ų,	Å.	Ż	Į.		€]	1	E		1		2	F	Ē.
40% 50% 60% 70% 80% 80% 80% 80% 80% 100% Topological states 12.24 80% 80% 80% 80% 80% 80% 80% 80% 80% 80%	20%		Ę	Ż			Ę	3	ŝ i		Ę.	ł.	3			5		E		Ē		1	4		F	
50% 60% 70% 80% 90% 100% Female Cluster 18-24 Marie Cluster 18-24	30%		Ξ	1				1	2		E		1		-2	<b>2</b>		ž	1	2		3			ŧ	
60%- 70%- 80%- 90%- 10%- Towbin Wate Cluster 15-24 Cluster 35-34 Marrie Cluster 55-56 Spous Spous Provent Spous Provent Spous Provent Spous Provent Pr	40%		3	4			2		1	E I	E		Э		-8	5	22	C.	1	F.		- 4		5	E	
70%       80%       9	50%			33	5	2		Ę.		Ē		È.	5	1	÷.	X	1	È	- 3	F	1	4		7	5	
80%- 90%- 100% Female Cluster 18-24 Cluster 35-44 Cluster 35-44 Cluster 5-64 Cluster 5-64 Cluster 5-64 Cluster 5-64 Cluster 5-64 Cluster 6-64 Cluster 6-64 Cluster 7-44 Cluster 7-	60%		4			Š.	Ę	÷,	Ξ.	Ē.		5	E		Ě	Ē.	3	Ę	1	È		1		<u>t</u> i		
90%- 100%- Female Cluster 18-24 Nale objects 04 05-44 Cluster 55-64 Nale objects 05-64 Cluster 05-64 Clu	70%		11	1		ζ.		R	Ε.	F			£		4	14	23	ŝ		F		1	1		F	
100%       Female       Cluster       18-24       Divorce       House       Information       Information       No	80%				Z	÷.	ę.		5	<b>F</b>	1	5	٤.	2	Ξł	蹇.	13	H		E.		- 4				
Female       Cluster       18-24 25-34       Divorce       House       Information       in       Never       No       No       No       No       Never       Casual/ter       Never       Alleast       Never       Alleast       Never       Alleast       Never       Never </th <th>90%</th> <th></th> <th></th> <th>5</th> <th>7</th> <th>3</th> <th></th> <th>E</th> <th>ζ.</th> <th></th> <th></th> <th>F</th> <th>ż.</th> <th></th> <th>2</th> <th><u>3</u>5:</th> <th><b>{</b> }</th> <th>F</th> <th>3</th> <th>E</th> <th></th> <th>4</th> <th>-</th> <th></th> <th></th> <th></th>	90%			5	7	3		E	ζ.			F	ż.		2	<u>3</u> 5:	<b>{</b> }	F	3	E		4	-			
objects 1,157 12 12 13 14 155-64 Single Spouse Second Other F Tertiary Spouse Missing		Femal	Cluster	18-24 25-34 35-44	Divorce	House	Inform No sch	Mysel	li Never f Less t	No		No	No	Never Less tha At least	Never Less tha At least	Casual/ter Employed Farming (c Fishery	Never Almost Once ev	Not at Not ve	No <sup>t</sup>		No	No		Less th	Less th	110
	objects 1,157	7		45–54 55–64 Over 6	Single	Spouse	Secon	Other	Five o	r missin	n s	d la	missin	At once At least At least Every d	At once At least At least Every d	Governme Money/sur Others (sp Pension of Self-empli Subletting	Monthly Weekly Daily	Some Very p	missin	2		-		A few t	A few <b>t</b>	

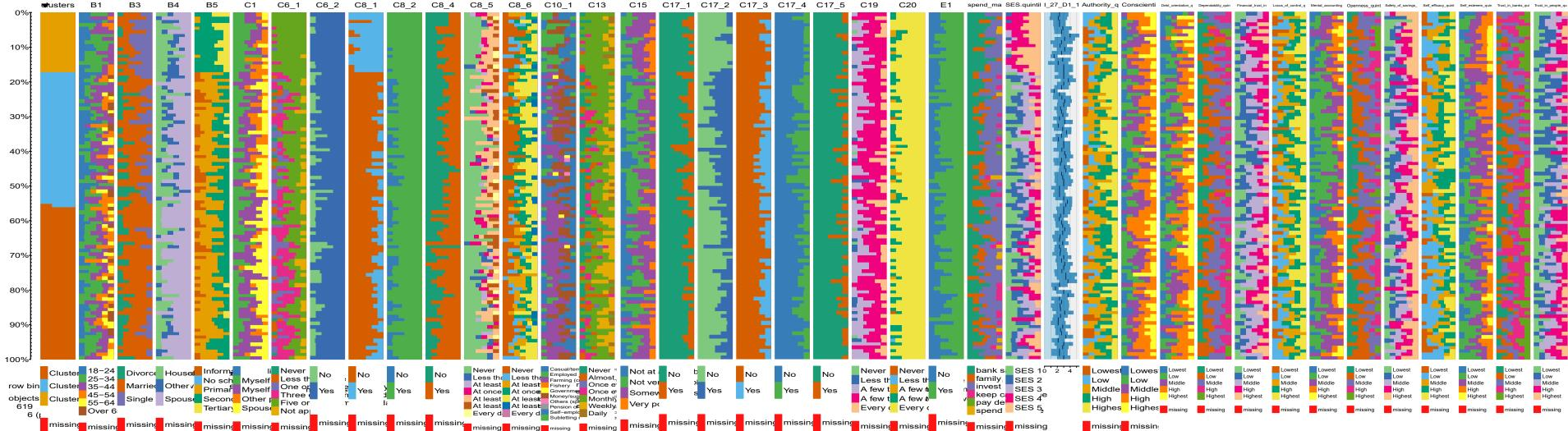


n 🗧 missin 🗖 missina

missing 🖥 missing 🖥 missing 🖥 missing 📲 missing

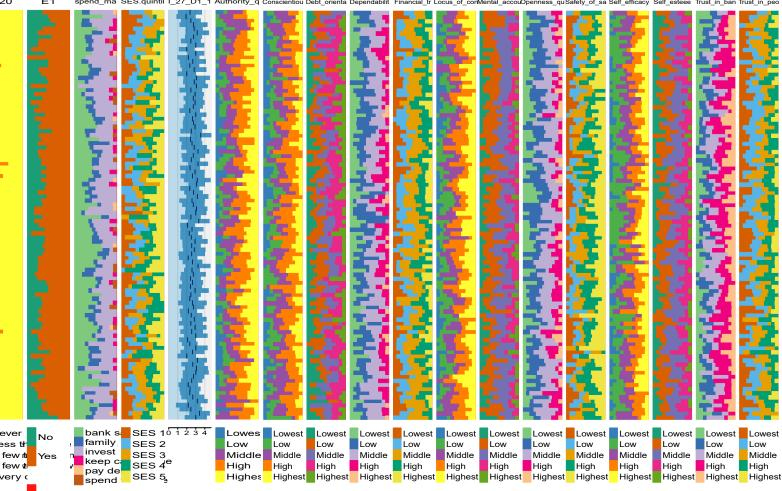
**Dalberg** Research

# Kenya: women by overall segment



### Kenya: youth

	<b>▼</b> B1	clusters	B2	В3	B4	B5	C1	C6_1	C6_2	C8_1	C8_2	C8_4	C8_5	C8_6	C10_1	C13	C15	C17_1	C17_2	C17_3	C17_4	C17_5	C19	C20
0%- 10%-			Number of Street		1000		AL N				Ţ	E.	1		Ż	ġ	ł	- Alice	i.	The second s	1			
20%- 30%-			Ę		ŝ.	K		£-	È.	Ę		Ę	-	Ż	Ξ.	ĒÌ			Ē	1	1			Ē
40%-		3	ŝ		ā,		1	1		Ę		Ę	3	4	ž	3	ł		E	H				
50%-		÷.	Ę		4		4	Ę,		È.		쇱	1		£	Ę	1		k		3		Ē	
60%		÷	Ę		1	Z		Ŀ				Ę	2		S.	1	E,	3	E					Ę.
70%- 80%-		Ē	Ę	F	Ś.		Ś.	Ε.		Ē.		Ą	3	Ż	ž.	3	E	3	E.		1	1		
90%-		Z.	4	F	3			Ę	Ļ.	4		4	3	Ŧ	Ę,	R	ł		E			1	21	E
100%-	18-2		Ξ				5.	Never				7	Never	Never	Casual/ter	Never					3		Never	
row bi object 1,15	18-24 25-34 35-44 s 45-54 55-64 7 0 ver	Cluster	Female Male	Divorce Married Single	Otherv		Myself	Never Less th One or Three Five or		No Yes T	No Yes	No Yes			Casual/ten Employed Farming (c Fishery I Governme Money/sup Cothers (sp Pension of Subletting		Not ve	4	Yes	No Yes	No Yes	No Yes	A few t Every c	Less A fev A fev
1	2 missir	۲) ng missing	missing	missing	missing	missing	missin	missing	missin	ng missing	missin	missin	missing	missing	Subletting	missing	missin	missin	missin	missin	missin	g missin		

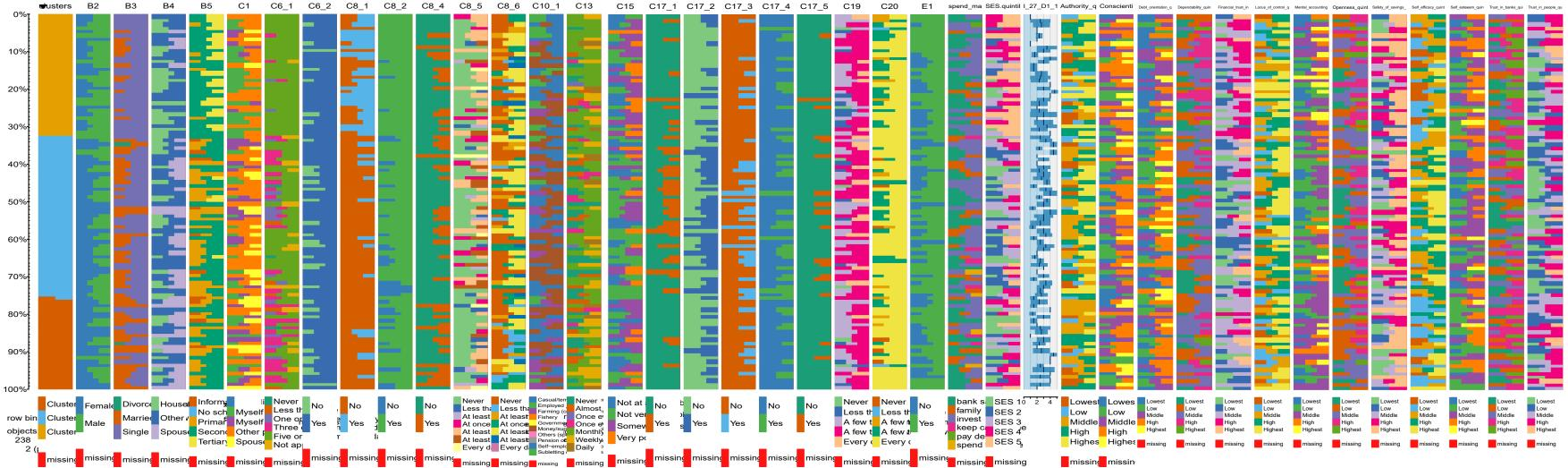


sing missing mis

**Dalberg** Research



# Kenya: youth 18 - 24



### Kenya (Version 2)

	<ul> <li>clusters</li> </ul>	SES.quintile3	Province	B1 B2	B3 B4	B5 /	Authority_quint	Conscientiousness De	ebt_orientation_q D	ependability_quin	Impulsivity	Locus_of_control_q	Safety_of_savings	Self_efficacy_quint	Mental_accounting	Self_esteeem_quint	Trust_in_banks_quint	Trust_in_people_quint	risk_averse	loss_averse
0%		SE.		41E -	5			5	经	Z4	4	7	Ę.	£2		3	æ	23	Ę.	-
10%		3		12E -	E 2	÷ :	GE.	3	1	Ξ.		de la	2	7	51	5	22		5	
20%		5	2.	31	Ē.	: 1			2	<b>2</b>	64	-	Z.	Ż		Ę	82.	₹	Ē	
30%		7		2		13	5	1	A			Ē	Ĕ.	F	H	3	$\mathbf{\hat{z}}$	7	Ē	-
40%				3			Ę.	2	5	Ş.		Ŧ		7	E	4	53	\$3		
50%		E	4	- 3				7	3		12	쿺	Ĩ.	4	13	3	Ē.	4		1
60%		3		ЗF		14		7		<u>2</u> 3	3	3	S-	8	2	÷	2	3	Ē	-
70%		B		2 H E			2	R.	3	1		1	Č.				译	- 4	2	- 4
80%		3						2	4	51		3	Z.	F.		1		2		(
90%		1	Ę.				8		沒	ξ.		킂	뢌	Ē			扬	1	ŧ.	
100%		27							5.1	1.1				22						- <u>1</u>
row bir	Cluster1 Cluster2	SES 1 SES 2 SES 3 SES 4	Central Coast Eastern Nairobi North Eastern Nyanza	18-24 year 25-34 year 35-44 year 45-54 year 55 64 year	Divorced/se Hous Married livit Other Single Spou	r Primary Secondary	Lowest Low Middle High	Lowest Low Middle High Highest	Lowest Low Middle High Highest	Lowest Low Middle High Highest	not risk averse risk averse	loss averse not loss averse								
objects 1,15 1	7 2 missing	SES 5	Rift Valley Western	55-64 year: Over 65 yea missing	missing missi	9 missing	Highest	missing	missing	missing	missing	missing								
	<b>–</b> v		missing	missing		-														

